# **MUNICIOTRACKER** ONE





**Wmicrotracker® ONE** features innovative technology that provides real-time information on the behavior and viability of small animal populations grown in liquid media. The "Equipment + Software" system is optimized for quick and easy quantification of locomotor activity in small organisms in 96- and 384-well microplates.



Many biological assays are complex to perform, requiring great manipulation skills and analysis time. This makes the work tedious and limits experiments based on their level of difficulty. Therefore, at Phylumtech, **our vision is to provide unique, agile, and real-time solutions that enable immediate, reliable, and reproducible results.** Founded in 2009 as a joint venture between the public and private sectors, we combine the latest advances in science and research with cutting-edge technologies After years of experience, we are dedicated to developing accessible **High Throughput products**. Our first system was **Wmicrotracker® ONE**, which is based on non-invasive technology that uses infrared microbeams and photosensors. Developed in collaboration with CONICET and protected by international patents, ONE enables the quantification of locomotor activity of small organisms in a 96- or 384-well microplate format. The detection system is compatible with small organisms such as C. elegans, mobile-stage parasites, zebrafish larvae, Drosophila larvae, and artemia salina, among others.

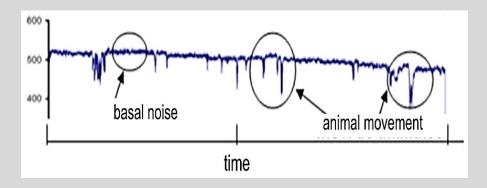


## **HOW IT WORKS?**

Based on an innovative system of 384 IR microbeams, the system detects the small interferences generated by the organisms present in the sample.

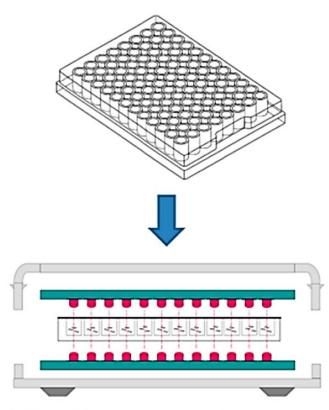
In this way, a pattern of activity is recorded and processed using software specifically designed for real-time data acquisition.

The digital analysis of signal changes (proportional to light intensity) allows us to detect the movement of the organism as it passes through the beam of light. An algorithmic software calculates the number of activity events per unit time.

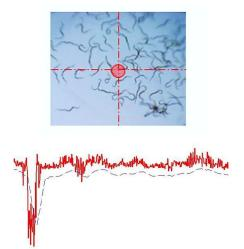


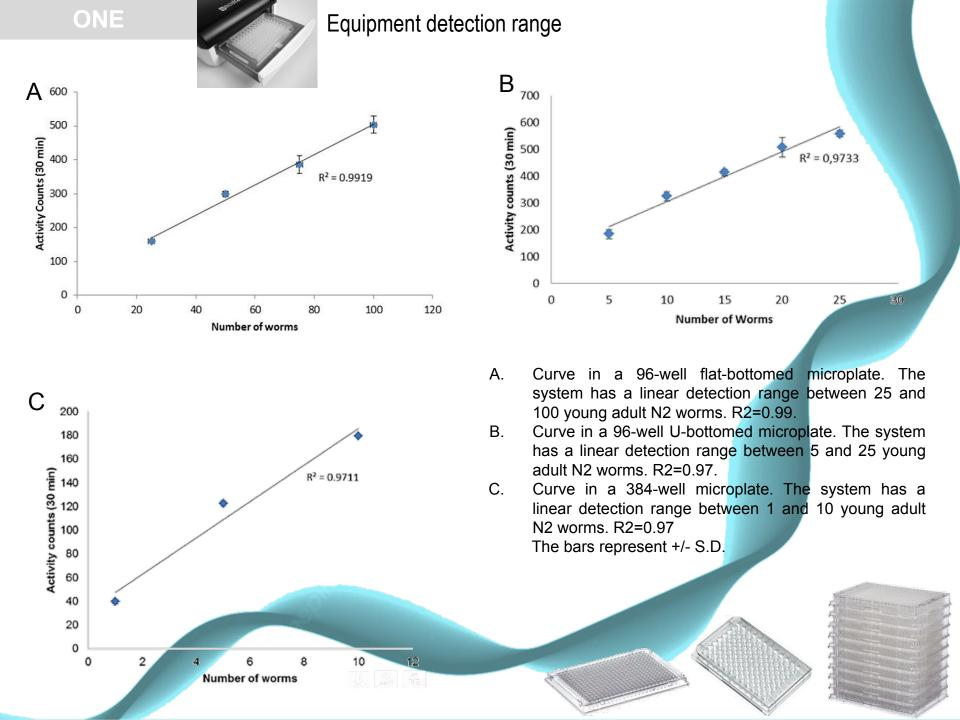
The device can perform High Throughput assays in liquid media in the following microplate formats:

-6 wells[30-32 IR led/well]
-24 wells [4 IR led/well]
-96 wells flat bottom [2 IR led/well]
-96 pocillos fondo U [1 IR led/well]
-384 pocillos [1 IR led/well]

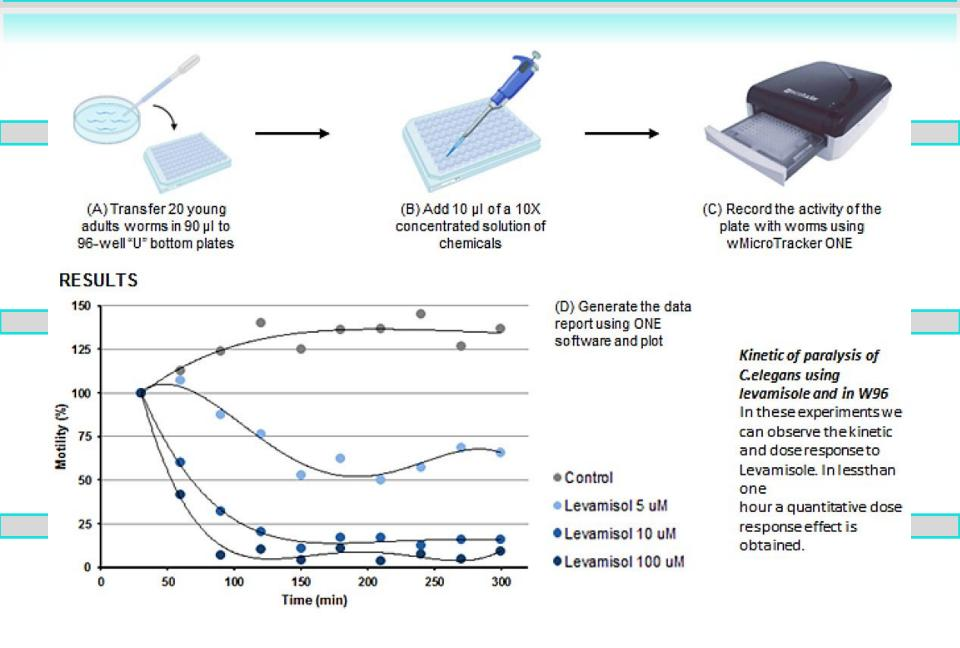


Infrared locomotor tracking system (Worm Microtracker)

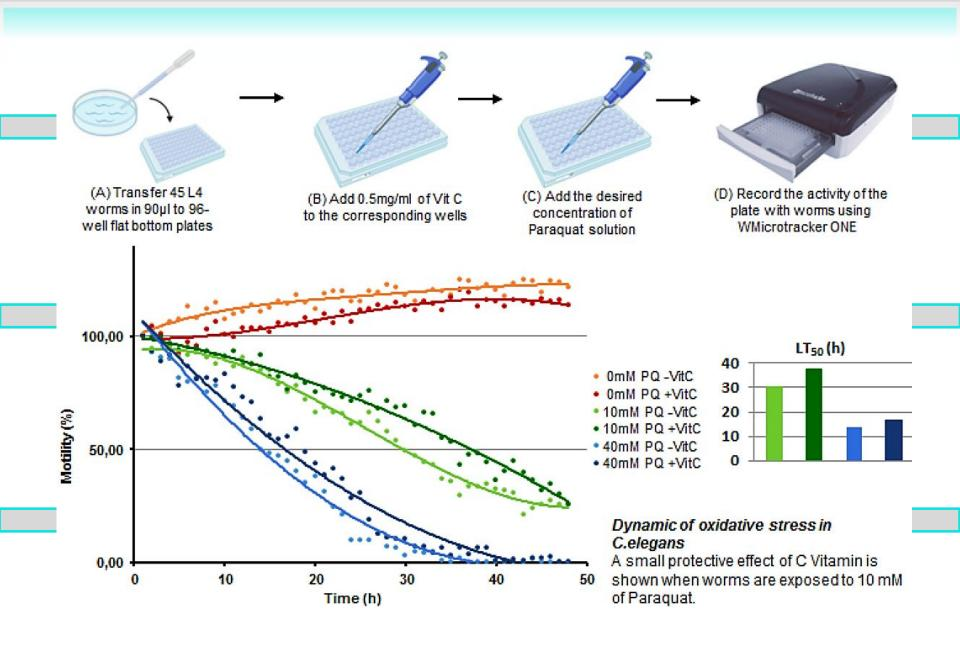




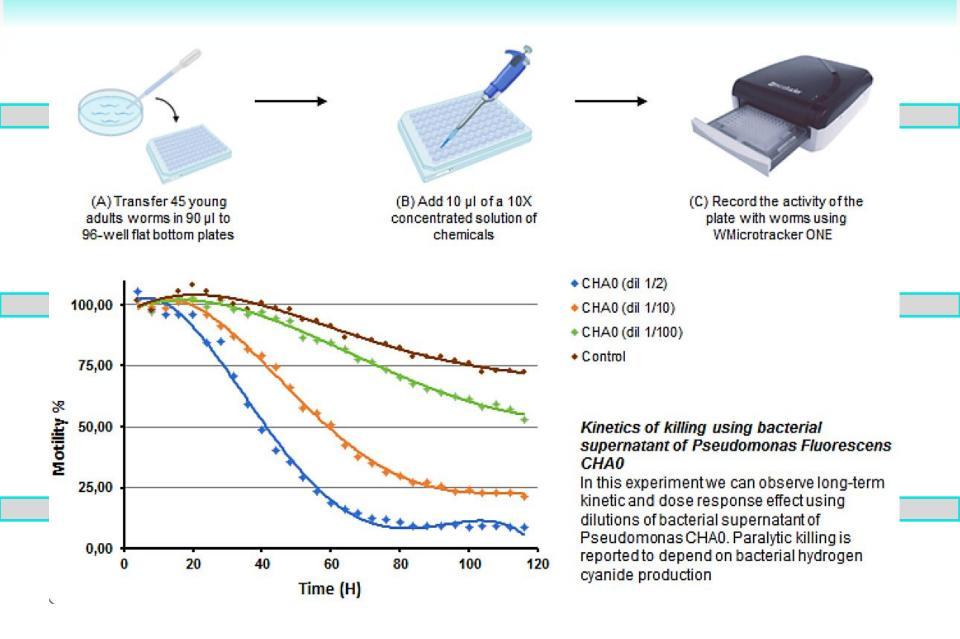
#### Toxicity-Microbiota-Pathogenesis-RNAi-Stress-Neurodegeneration

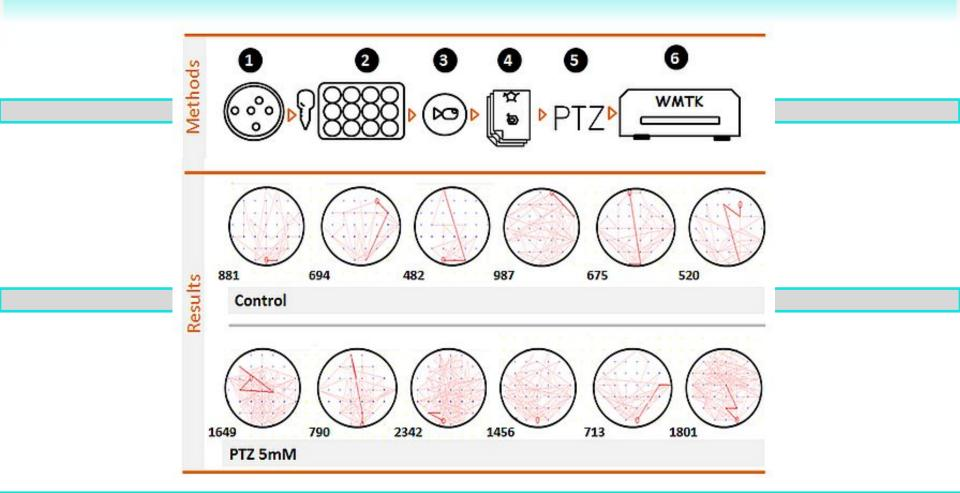


#### Toxicity-Microbiota-Pathogenesis-RNAi-Stress-Neurodegeneration



#### Toxicity-Microbiota-Pathogenesis-RNAi-Stress-Neurodegeneration





**Measurement of the effect of PTZ on Zebrafish larvae as a pharmacological model of epilepsy.** Effect of PTZ on the behavior of 5-dpf (days post fertilization) zebrafish larvae, after a 15-minute exposure. The graph shows the tracking of swimming behavior and distance (in mm) for each fish cultured in a 6-well microplate. An increase in the total distance traveled by the fish in the presence of the convulsant agent is observed

## **COMPONENTS INCLUDED**



Microplate reader system.		9V DC, 1.5Amp switching Power Source*	Measurements 22cm x 28cm x 9.1cm (8.7in x 11.03 in x 3.6 in)
USB-B cable.	$\bigcirc$	Microplate format adapters: -384/24 wells -96 w. flat bottom -96 w. "U" shaped bottom.	<ul> <li>IBM PC compatible with the following minimum requirements : <ul> <li>Pentium II processor or above (&gt;1GHz clock).</li> <li>512Mb of RAM memory.</li> <li>1 USB port available.</li> <li>DVD-ROM unit (optional)</li> <li>Windows XP 32bits (or higher) operative system.</li> <li>At least 200Mb of free HD space.</li> <li>Automatic shutdown/sleep/hibernate mode must be disabled.</li> </ul> </li> </ul>
	Experiments	Acquisition Software: available from www.phylumtech.com	

## www.phylumtech.com